
# COUNTY OF KERN, CALIFORNIA SINGLE AUDIT REPORT FOR THE YEAR ENDED JUNE 30, 2018

### COUNTY OF KERN, CALIFORNIA SINGLE AUDIT REPORT

#### **TABLE OF CONTENTS**

	<u>Page</u>
FINANCIAL SECTION	
Independent Auditor's Report on Internal Control over Financial Reporting and on Compliance and Other Matters Based on an Audit of the Financial Statements Performed in Accordance with <i>Government Auditing Standards</i>	. 1
Independent Auditor's Report on Compliance for Each Major Program and on Internal Control over Compliance and Report on the Schedule of Expenditures of Federal Awards Required by the Uniform Guidance	. 3
Schedule of Expenditures of Federal Awards	. 5
Notes to Schedule of Expenditures of Federal Awards	. 11
Findings and Questioned Costs	
Schedule of Findings and Questioned Costs	. 14
Status of Prior Year Findings and Questioned Costs	. 15



#### BAKERSFIELD OFFICE (MAIN OFFICE)

4200 TRUXTUN AVENUE
SUITE 300
BAKERSFIELD, CA 93309
TEL 661.324.4971
FAX 661.324.4997
EMAIL info@bacpas.com

#### **FRESNO OFFICE**

10 RIVER PARK PLACE EAST SUITE 208 FRESNO, CA 93720 TEL 559.476.3592

#### LAGUNA HILLS OFFICE

23272 MILL CREEK DRIVE SUITE 255 LAGUNA HILLS, CA 92653 TEL 949.652.5422

#### STOCKTON OFFICE

1919 GRAND CANAL BLVD SUITE C6 STOCKTON, CA 95207 TEL 888.565.1040

WWW.BACPAS.COM

### BROWN ARMSTRONG

Certified Public Accountants

INDEPENDENT AUDITOR'S REPORT ON INTERNAL CONTROL OVER FINANCIAL REPORTING AND ON COMPLIANCE AND OTHER MATTERS BASED ON AN AUDIT OF THE FINANCIAL STATEMENTS PERFORMED IN ACCORDANCE WITH GOVERNMENT AUDITING STANDARDS

To the Honorable Members of the Board of Supervisors County of Kern, California

We have audited, in accordance with the auditing standards generally accepted in the United States of America and the standards applicable to financial audits contained in *Government Auditing Standards* issued by the Comptroller General of the United States, the financial statements of the governmental activities, the business-type activities, the aggregate discretely presented component unit, each major fund, and the aggregate remaining fund information of the County of Kern (the County), as of and for the year ended June 30, 2018, and the related notes to the financial statements, which collectively comprise the County's basic financial statements and have issued our report thereon dated January 30, 2019.

#### **Internal Control Over Financial Reporting**

In planning and performing our audit of the financial statements, we considered the County's internal control over financial reporting (internal control) to determine the audit procedures that are appropriate in the circumstances for the purpose of expressing our opinions on the financial statements, but not for the purpose of expressing an opinion on the effectiveness of the County's internal control. Accordingly, we do not express an opinion on the effectiveness of the County's internal control.

A deficiency in internal control exists when the design or operation of a control does not allow management or employees, in the normal course of performing their assigned functions, to prevent, or detect and correct, misstatements on a timely basis. A material weakness is a deficiency, or a combination of deficiencies, in internal control such that there is a reasonable possibility that a material misstatement of the entity's financial statements will not be prevented, or detected and corrected on a timely basis. A significant deficiency is a deficiency, or a combination of deficiencies, in internal control that is less severe than a material weakness, yet important enough to merit attention by those charged with governance.

Our consideration of internal control was for the limited purpose described in the first paragraph of this section and was not designed to identify all deficiencies in internal control that might be material weaknesses or significant deficiencies. Given these limitations, during our audit we did not identify any deficiencies in internal control that we consider to be material weaknesses. However, material weaknesses may exist that have not been identified.

#### **Compliance and Other Matters**

As part of obtaining reasonable assurance about whether the County's financial statements are free of material misstatement, we performed tests of its compliance with certain provisions of laws, regulations, contracts, and grant agreements, noncompliance with which could have a direct and material effect on the determination of financial statement amounts. However, providing an opinion on compliance with those provisions was not an objective of our audit and, accordingly, we do not express such an opinion. The results of our tests disclosed no instances of noncompliance or other matters that are required to be reported under *Government Auditing Standards*.


#### **Purpose of this Report**

The purpose of this report is solely to describe the scope of our testing of internal control and compliance and the results of that testing, and not to provide an opinion on the effectiveness of the County's internal control or on compliance. This report is an integral part of an audit performed in accordance with *Government Auditing Standards* in considering the County's internal control and compliance. Accordingly, this communication is not suitable for any other purpose.

BROWN ARMSTRONG
ACCOUNTANCY CORPORATION

Brown Armstrong Secountary Corporation

Bakersfield, California January 30, 2019



#### BAKERSFIELD OFFICE (MAIN OFFICE)

SUITE 300
BAKERSFIELD, CA 93309
TEL 661.324.4971
FAX 661.324.4997
EMAIL info@bacpas.com

#### **FRESNO OFFICE**

10 RIVER PARK PLACE EAST SUITE 208 FRESNO, CA 93720 TEL 559.476.3592

#### LAGUNA HILLS OFFICE

23272 MILL CREEK DRIVE SUITE 255 LAGUNA HILLS, CA 92653 TEL 949.652.5422

#### STOCKTON OFFICE

1919 GRAND CANAL BLVD SUITE C6 STOCKTON, CA 95207 TEL 888.565.1040

WWW.BACPAS.COM

### BROWN ARMSTRONG

Certified Public Accountants

INDEPENDENT AUDITOR'S REPORT ON COMPLIANCE FOR EACH MAJOR PROGRAM AND ON INTERNAL CONTROL OVER COMPLIANCE AND REPORT ON THE SCHEDULE OF EXPENDITURES OF FEDERAL AWARDS REQUIRED BY THE UNIFORM GUIDANCE

To the Honorable Members of the Board of Supervisors County of Kern, California

#### Report on Compliance for Each Major Federal Program

We have audited the County of Kern's (the County) compliance with the types of compliance requirements described in the U.S. Office of Management and Budget (OMB) Compliance Supplement that could have a direct and material effect on each of the County's major federal programs for the year ended June 30, 2018. The County's major federal programs are identified in the accompanying schedule of findings and questioned costs.

#### Management's Responsibility

Management is responsible for compliance with federal statutes, regulations, and the terms and conditions of its federal awards applicable to its federal programs.

#### **Auditor's Responsibility**

Our responsibility is to express an opinion on compliance for each of the County's major federal programs based on our audit of the types of compliance requirements referred to above. We conducted our audit of compliance in accordance with auditing standards generally accepted in the United States of America; the standards applicable to financial audits contained in *Government Auditing Standards*, issued by the Comptroller General of the United States; and the audit requirements of Title 2 U.S. Code of Federal Regulations Part 200, Uniform Administrative Requirements, Cost Principles, and Audit Requirements for Federal Awards (Uniform Guidance). Those standards and the Uniform Guidance require that we plan and perform the audit to obtain reasonable assurance about whether noncompliance with the types of compliance requirements referred to above that could have a direct and material effect on a major federal program occurred. An audit includes examining, on a test basis, evidence about the County's compliance with those requirements and performing such other procedures as we considered necessary in the circumstances.

We believe that our audit provides a reasonable basis for our opinion on compliance for each major federal program. However, our audit does not provide a legal determination of the County's compliance.

#### **Opinion on Each Major Federal Program**

In our opinion, the County complied, in all material respects, with the types of compliance requirements referred to above that could have a direct and material effect on each of its major federal programs for the year ended June 30, 2018.

#### **Report on Internal Control Over Compliance**

Management of the County is responsible for establishing and maintaining effective internal control over compliance with the types of compliance requirements referred to above. In planning and performing our audit of compliance, we considered the County's internal control over compliance with the types of requirements that could have a direct and material effect on each major federal program to determine the auditing procedures that are appropriate in the circumstances for the purpose of expressing an opinion on compliance for each major federal program and to test and report on internal control over compliance in accordance with the Uniform Guidance, but not for the purpose of expressing an opinion on the effectiveness of internal control over compliance. Accordingly, we do not express an opinion on the effectiveness of the County's internal control over compliance.

A deficiency in internal control over compliance exists when the design or operation of a control over compliance does not allow management or employees, in the normal course of performing their assigned functions, to prevent, or detect and correct, noncompliance with a type of compliance requirement of a federal program on a timely basis. A material weakness in internal control over compliance is a deficiency, or combination of deficiencies, in internal control over compliance, such that there is a reasonable possibility that material noncompliance with a type of compliance requirement of a federal program will not be prevented, or detected and corrected, on a timely basis. A significant deficiency in internal control over compliance is a deficiency, or a combination of deficiencies, in internal control over compliance with a type of compliance requirement of a federal program that is less severe than a material weakness in internal control over compliance, yet important enough to merit attention by those charged with governance.

Our consideration of internal control over compliance was for the limited purpose described in the first paragraph of this section and was not designed to identify all the deficiencies in internal control over compliance that might be significant deficiencies or material weaknesses. We did not identify any deficiencies in internal control over compliance that we consider to be material weaknesses. However, material weaknesses may exist that have not been identified.

The purpose of this report on internal control over compliance is solely to describe the scope of our testing of internal control over compliance and the results of that testing based on the requirements of the Uniform Guidance. Accordingly, this report is not suitable for any other purpose.

#### Report on Schedule of Expenditures of Federal Awards Required by the Uniform Guidance

We have audited the financial statements of the governmental activities, the business-type activities, the aggregate discretely presented component unit, each major fund, and the aggregate remaining fund information of the County, as of and for the year ended June 30, 2018, and the related notes to the financial statements, which collectively comprise the County's basic financial statements. We issued our report thereon dated January 30, 2019, which contained unmodified opinions on those financial statements. Our audit was conducted for the purpose of forming opinions on the basic financial statements. The accompanying schedule of expenditures of federal awards is presented for purposes of additional analysis as required by the Uniform Guidance and is not a required part of the basic financial statements. Such information is the responsibility of management and was derived from and relates directly to the underlying accounting and other records used to prepare the basic financial statements. The information has been subjected to the auditing procedures applied in the audit of the financial statements and certain additional procedures, including comparing and reconciling such information directly to the underlying accounting and other records used to prepare the basic financial statements or to the basic financial statements themselves, and other additional procedures in accordance with auditing standards generally accepted in the United States of America. In our opinion, the schedule of expenditures of federal awards is fairly stated in all material respects in relation to the basic financial statements as a whole.

**BROWN ARMSTRONG** 

Bakersfield, California March 25, 2019

Brown Armstrong

Secountaincy Corporation

10.025 10.025 10.025 10.025 10.025 10.025	17-8506-1211-CA & AP18PPQF0000C048 17-8506-1317-CA 17-8506-0934-GR 17-8506-0572-CA	\$ -	\$ 486,195
10.025 10.025 10.025 10.025	AP18PPQF0000C048 17-8506-1317-CA 17-8506-0934-GR	\$ -	\$ 486,195
10.025 10.025 10.025 10.025	17-8506-1317-CA 17-8506-0934-GR	-	φ 400,100
10.025 10.025			162,468
10.025		-	172,766 361
10.025	17-8506-0689-CA	-	10,772
	17-8506-0484-CA & AP18PPQFO000C002	1,134,861	1,400,753
10.025	17-8506-1164-CA		5,023
		1,134,861	2,238,338
10.168	16-10138	662,720	1,290,779
10.553	Kern (County 15)	-	21,646
10.555	Kern (County 15)		550,683
			572,329
10.561	Kern (County 15)	-	257,060
10.561	Kern (County 15)	-	13,858,190
10.561	SP-1718-33		31,161
			14,146,411
10.666	Kern (County 15)	-	6,044
10.666	Kern (County 15)	_	73,294
10.000	riem (county 10)		79,338
		1 797 581	18,327,195
		1,707,001	10,021,100
1/1 2/18	Kern (County 15)	A10 812	4,907,500
		413,012	65,345
14.210	rtom (county 10)	419.812	4,972,845
	(Compt. 45)		
		277,338	624,763
		-	2,302,742
14.239	Kern (County 15)		567,196
		<del>-</del>	2,869,938
14.235	CA0606L9D041609		63,332
14.241	17-10575	-	52,727
14.241	18-055	221,893	308,184
		221,893	360,911
		919,043	8,891,789
	10.168 10.553 10.555 10.561 10.561 10.666 10.666 14.218 14.231 14.239 14.235 14.241	10.168 16-10138  10.553 Kern (County 15)  10.555 Kern (County 15)  10.561 Kern (County 15)  10.561 SP-1718-33  10.666 Kern (County 15)  10.666 Kern (County 15)  14.218 Kern (County 15)  14.218 Kern (County 15)  14.231 Kern (County 15)  14.231 Kern (County 15)  14.239 Kern (County 15)  14.239 Kern (County 15)  14.239 Kern (County 15)  14.235 CA0606L9D041609  14.241 17-10575	10.168 16-10138 662,720  10.553 Kern (County 15) -  10.555 Kern (County 15) -  10.561 Kern (County 15) -  10.561 SP-1718-33 -  10.666 Kern (County 15) -  10.666 Kern (County 15) -  10.4218 Kern (County 15) -  14.218 Kern (County 15) -  14.231 Kern (County 15) -  14.239 Kern (County 15) -  14.230 CA0606L9D041609 -  14.241 17-10575 -  14.241 18-055 221,893

FEDERAL GRANTOR/PASS-THROUGH GRANTOR/PROGRAM TITLE	Federal CFDA Number	Supplemental Identifying Number	Passed Through to Subrecipients	Total Expenditures
U.S. DEPARTMENT OF INTERIOR				
Direct Programs Payment in Lieu of Taxes	15.226	Kern (County 15)		2,897,306
Secure Rural Schools and Community Self-Determination	15.234	Kern (County 15)		6,044
Rangeland Resource Management	15.237	Kern (County 15)		7,750
Total U.S. Department of Interior				2,911,100
U.S. DEPARTMENT OF JUSTICE Passed through California Office of Emergency Services (CalOES)				
Crime Victim Assistance	16.575	2015-VA-GX-0058 & 2016-VA- GX-0057		1,297,223
Violence Against Women Formula Grants Violence Against Women Formula Grants	16.588 16.588	Kern (County 15) 2017-WF-AX-0003	24,499	89,135 218,000
Subtotal			24,499	307,135
Passed through Board of State and Community Corrections Residential Substance Abuse for State Prisoners	16.593	BSCC 526-16		152,484
Edward Byrne Memorial Justice Assistance Grant (JAG) Program	16.738	Kern (County 15)	-	886,073
Direct Program Edward Byrne Memorial Justice Assistance Grant (JAG) Program	16.738	Kern (County 15)		199,106
Subtotal				1,085,179
Direct Program				
DNA Backlog Reduction Program	16.741	2014-DN-BX-0018, 2015-DN- BX-0068, & 2016-DN-BX-0080		129,058
Passed through California Office of Emergency Services (CalOES)				
Paul Coverdell Forensic Sciences Improvement Grant Program	16.742	2015-CD-BX-0036 & 2016-CD- BX-0039		4,153
Direct Program Equitable Sharing Program	16.922	Kern (County 15)		1,043,207
Total U.S. Department of Justice			24,499	4,018,439
U.S. DEPARTMENT OF LABOR				
Direct Program National Farmworker Jobs Program	17.264	AC309478UO	743,320	2,486,325
H-1B Job Training Grants	17.268	Kern (County 15)		41,775
Passed through California Department of veterans Affairs Workforce Innovation and Opportunity Act (WIOA) - Adult Program	17.258	Kern (County 15)	-	3,321
Passed through California Department of Employment Development WIOA - Adult Program	17.258	K7102033/K8106179	1,723,154	4,777,836
WIOA - Youth Program	17.259	K7102033/K8106179	2,170,631	4,081,794
WIOA - Dislocated Workers Formula Grant	17.278	K7102033/K8106179	655,166	3,309,874
WIOA - Dislocated Workers Formula Grant	17.278	K7102033/K8106179	2,789	683,042
WIOA - Dislocated Workers Formula Grant	17.278	Kern (County 15)	-	27,143
WIOA - Dislocated Workers Formula Grant	17.278	K7104067	29,628	75,568 (Continued)

	FEDERAL GRANTOR/PASS-THROUGH GRANTOR/PROGRAM TITLE	Federal CFDA Number	Supplemental Identifying Number	Passed Through to Subrecipients	Total Expenditures
Passed through California Department of Transportation   17.279   WIDA-DR-01-01-16-ETR   19.052   19.053   19	U.S. DEPARTMENT OF LABOR (Continued)				
WIGA - Dislocated Workers Formula Grant	Passed through La Coop	17.278	WIOA-DS-01-01-16-ETR	19.532	164.777
WIOA - Dislocated Workers Formula Grant	WIOA - Dislocated Workers Formula Grant				
MICA - Deboated Workers Formula Grant   17.278   K710487					
Passed through California Department of Employment Development   17.720   K7102033   95.664   160.902			_	-	
Passed through California Department of Employment Development   17.720 K7102033   95.864   180.552   100 U.S. Operatment of Labor   5.501.033   16.016.243   180.552   100 U.S. Operatment of Labor   1.500 U.S. Operatment of Labor		17.210	10.000	4 662 649	
Disability Employment Policy Development   17.720   K7102033   55,664   160,692     Total U.S. Department of Labor   5,501303   16,016,243     S. DEPARTMENT OF TRANSPORTATION     Direct Programs				1,002,010	10,027,101
DEPARTMENT OF TRANSPORTATION   Transportation   Total U.S. Apport Improvement Program   Apport Improv		17.720	K7102033	95,964	160,952
Direct Programs	Total U.S. Department of Labor			5,501,933	16,016,243
Apport improvement Program					
Passed through California Department of Transportation Hijkway Planning and Construction   20.205   06-5959R   . 14,304,758     Passed through California Department of Transportation   20.500   Kem (County 15)   . 20.44,886     Passed through California Office of Traffic Safety   20.500   PS1703   . 3.13,203     Passed through California Office of Traffic Safety   20.600   PS1703   . 3.13,203     National Priority Safety Programs   20.616   18X920405DCA11 & 18X920405DCA18   . 313,230     Subtotal - Highway Safety Cluster   . 318,181     Passed through California Office of Traffic Safety   . 3.13,203     Subtotal - Highway Safety Cluster   . 3.18,181     Passed through California Office of Traffic Safety   . 3.18,181     Passed through California Office of Traffic Safety   . 3.18,181     Passed through California State Library   . 2.7,416,792     U.S. NATIONAL ENDOWMENT FOR THE HUMANITIES   . 2.7,416,792     U.S. NATIONAL ENDOWMENT FOR THE HUMANITIES   . 3.10   40-8517   . 7,500     U.S. DEPARTMENT OF EDUCATION   . 3.14,984     Total U.S. Election Assistance Commission   . 3.88,639     U.S. ELECTION ASSISTANCE COMMISSION   . 3.88,639     Total U.S. Election Assistance Commission   . 3.88,639     Total U.S. Election Assistance Commission   . 3.88,639     Total U.S. Election Assistance Commission   . 3.88,639     Title VIII, Chapter 2 - Long-Term Care Ombudsman Services of Older Individuals   30,042   AP-1718-33   3.5,883   3.5,893     Title VIII, Chapter 2 - Long-Term Care Ombudsman Services of Older Individuals   30,042   AP-1718-33   3.5,893   3.5,893     Title III, Part D - Disease Prevention and Health Promotion Services   30,043   AP-1718-33   4.0,734   4.0,734     Title III, Part D - Disease Prevention and Health Promotion Services   30,043   AP-1718-33   4.0,734   4.0,734     Title III, Part D - Disease Prevention and Health Promotion Services   30,04	Airport Improvement Program				
Passed through California Department of Transportation   Formula Cranst for Rural Areas   20.509   Kern (County 15)   .   2.044.886     Passed through California Office of Traffic Safety   State and Community Highway Safety   20.600   PS1703   .   4.951     National Priority Safety Programs   20.616   18X92040550CA17 &   3.13.230     Subtotal - Highway Safety Cluster   .   20.616   18X9204050CA17 &   .   .   .   .   .   .   .   .   .	Subtotal				10,620,239
Passed through California Office of Traffic Safety   State and Community Highway Safety   Safety   State and Community Highway Safety   Safety   Safety   Safety   Safety   Safety   Safety   Safety   Pograms   20.616   18X920405DCA17 & 18X920405DCA18   - 313.230		20.205	06-5959R		14,304,758
Passed through California Office of Traffic Safety   20,600   PS1703   4,951		20.500	Vorn (County 15)		2.044.000
State and Community Highway Safety   20,600   PS1703   . 4,951		20.509	Kern (County 15)		2,044,886
Subtotal - Highway Safety Cluster		20.600	PS1703	-	4,951
Passed through California Office of Traffic Safety	National Priority Safety Programs	20.616		-	313,230
Minimum Penaltiles for Repeat Offenders for Driving While Intoxicated         20.608         Kern (County 15)         -         128,728           Total U.S. Department of Transportation         -         27,416,792           U.S. NATIONAL ENDOWMENT FOR THE HUMANITIES         -         7,500           Passed through California State Library         -         -         7,500           Total U.S. National Endowment for the Humanities         -         -         -         7,500           U.S. DEPARTMENT OF EDUCATION         -	Subtotal - Highway Safety Cluster				318,181
Passed through California State Library Grants to States		20.608	Kern (County 15)		128,728
Passed through California State Library Grants to States         45.310         40-8517         -         7,500           Total U.S. National Endowment for the Humanities         -         7,500           U.S. DEPARTMENT OF EDUCATION Passed through California Department of Rehabilitation Services - Vocational Rehabilitation Grants to States         84.126         29953         -         144,984           Total U.S. Department of Education         -         -         144,984           U.S. ELECTION ASSISTANCE COMMISSION Passed through California Secretary of State Help America Vote Act Requirements Payments         90.401         16G30107         -         858,639           U.S. Election Assistance Commission         90.401         16G30107         -         858,639           U.S. DEPARTMENT OF HEALTH AND HUMAN SERVICES         858,639         -         858,639           U.S. DEPARTMENT OF HEALTH AND HUMAN SERVICES         93.041         AP-1718-33         9,738         9,738           Title VII, Chapter 3 - Programs for Prevention of Elder Abuse, Neglect, and Exploitation         93.041         AP-1718-33         9,738         9,738           Title III, Part D - Disease Prevention and Health Promotion Services for Older Individuals         93.042         AP-1718-33         248,626         328,821           Title III, Part B - Grants for Supportive Services and Senior Centers         93.044	Total U.S. Department of Transportation				27,416,792
Grants to States         45.310         40-8517         -         7.500           Total U.S. National Endowment for the Humanities         -         7,500           U.S. DEPARTMENT OF EDUCATION Passed through California Department of Rehabilitation Grants to States         84.126         29953         -         144,984           Total U.S. Department of Education         -         144,984         -         144,984           U.S. ELECTION ASSISTANCE COMMISSION Passed through California Secretary of State Help America Vote Act Requirements Payments         90.401         16G30107         -         858,639           Total U.S. Election Assistance Commission         90.401         16G30107         -         858,639           U.S. DEPARTMENT OF HEALTH AND HUMAN SERVICES         -         858,639           Passed through California Department of Aging Title VII, Chapter 3 - Programs for Prevention of Elder Abuse, Neglect, and Exploitation         93.041         AP-1718-33         9,738         9,738           Title VII, Chapter 2 - Long-Term Care Ombudsman Services for Older Individuals         93.042         AP-1718-33         35,893         35,893           Title III, Part D - Disease Prevention and Health Promotion Services         93.043         AP-1718-33         48,626         328,821           Title III, Part G - Nutrition Services         93.045         AP-1718-33         413,726					
U.S. DEPARTMENT OF EDUCATION           Passed through California Department of Rehabilitation         84.126         29953         -         144,984           Total U.S. Department of Education         -         144,984           U.S. ELECTION ASSISTANCE COMMISSION         -         -         858,639           Passed through California Secretary of State Help America Vote Act Requirements Payments         90.401         16G30107         -         858,639           Total U.S. Election Assistance Commission         -         858,639           U.S. DEPARTMENT OF HEALTH AND HUMAN SERVICES         Passed through California Department of Aging Title VII, Chapter 3 - Programs for Prevention of Elder Abuse, Neglect, and Exploitation Title VII, Chapter 2 - Long-Term Care Ombudsman Services for Older Individuals         93.041         AP-1718-33         9,738         9,738           Title III, Part D - Disease Prevention and Health Promotion Services         93.043         AP-1718-33         248,626         328,821           Title III, Part C - Nutrition Services and Senior Centers         93.044         AP-1718-33         413,726         1,572,238           Nutrition Services Incentive Program         93.053         AP-1718-33         413,726         1,572,238           Subtotal - Aging Cluster         710,446         2,183,830		45.310	40-8517		7,500
Passed through California Department of Rehabilitation Rehabilitation Services - Vocational Rehabilitation Grants to States         84.126         29953         -         144,984           Total U.S. Department of Education         -         144,984           U.S. ELECTION ASSISTANCE COMMISSION Passed through California Secretary of State Help America Vote Act Requirements Payments         90.401         16G30107         -         858,639           Total U.S. Election Assistance Commission         -         858,639           U.S. DEPARTMENT OF HEALTH AND HUMAN SERVICES         Passed through California Department of Aging Title VII, Chapter 3 - Programs for Prevention of Elder Abuse, Neglect, and Exploitation 93.041         AP-1718-33         9,738         9,738           Title III, Part D - Disease Prevention and Health Promotion Services         93.042         AP-1718-33         35,893         35,893           Title III, Part D - Disease Prevention and Health Promotion Services         93.043         AP-1718-33         410,734           Title III, Part C - Nutrition Services and Senior Centers         93.045         AP-1718-33         413,726         1,572,238           Nutrition Services Incentive Program         93.045         AP-1718-33         413,726         1,572,238           Subtotal - Aging Cluster         710,446         2,183,830	Total U.S. National Endowment for the Humanities				7,500
Total U.S. Department of Education	Passed through California Department of Rehabilitation		22272		
U.S. ELECTION ASSISTANCE COMMISSION           Passed through California Secretary of State Help America Vote Act Requirements Payments         90.401         16G30107         -         858,639           Total U.S. Election Assistance Commission         -         858,639           U.S. DEPARTMENT OF HEALTH AND HUMAN SERVICES         Passed through California Department of Aging Title VII, Chapter 3 - Programs for Prevention of Elder Abuse, Neglect, and Exploitation         93.041         AP-1718-33         9,738         9,738           Title VII, Chapter 2 - Long-Term Care Ombudsman Services for Older Individuals         93.042         AP-1718-33         35,893         35,893           Title III, Part D - Disease Prevention and Health Promotion Services         93.043         AP-1718-33         248,626         328,821           Title III, Part C - Nutrition Services         93.044         AP-1718-33         413,726         1,572,238           Nutrition Services Incentive Program         93.053         AP-1718-33         413,726         1,572,238           Subtotal - Aging Cluster         710,446         2,183,830		84.126	29953		
Passed through California Secretary of State Help America Vote Act Requirements Payments         90.401         16G30107         -         858,639           Total U.S. Election Assistance Commission         -         858,639           U.S. DEPARTMENT OF HEALTH AND HUMAN SERVICES         Passed through California Department of Aging Title VII, Chapter 3 - Programs for Prevention of Elder Abuse, Neglect, and Exploitation         93.041         AP-1718-33         9,738         9,738           Title VII, Chapter 2 - Long-Term Care Ombudsman Services for Older Individuals         93.042         AP-1718-33         35,893         35,893           Title III, Part D - Disease Prevention and Health Promotion Services         93.043         AP-1718-33         -         40,734           Title III, Part B - Grants for Supportive Services and Senior Centers         93.044         AP-1718-33         248,626         328,821           Title III, Part C - Nutrition Services         93.045         AP-1718-33         413,726         1,572,238           Nutrition Services Incentive Program         93.053         AP-1718-33         48,094         282,771           Subtotal - Aging Cluster         710,446         2,183,830					144,984
Total U.S. Election Assistance Commission	Passed through California Secretary of State		40000407		
U.S. DEPARTMENT OF HEALTH AND HUMAN SERVICES           Passed through California Department of Aging         93.041         AP-1718-33         9,738         9,738           Title VII, Chapter 3 - Programs for Prevention of Elder Abuse, Neglect, and Exploitation         93.042         AP-1718-33         35,893         35,893           Title VII, Chapter 2 - Long-Term Care Ombudsman Services for Older Individuals         93.042         AP-1718-33         35,893         35,893           Title III, Part D - Disease Prevention and Health Promotion Services         93.043         AP-1718-33         -         40,734           Title III, Part B - Grants for Supportive Services and Senior Centers         93.044         AP-1718-33         248,626         328,821           Title III, Part C - Nutrition Services         93.045         AP-1718-33         413,726         1,572,238           Nutrition Services Incentive Program         93.053         AP-1718-33         48,094         282,771           Subtotal - Aging Cluster         710,446         2,183,830		90.401	16G3U1U7		
Passed through California Department of Aging Title VII, Chapter 3 - Programs for Prevention of Elder Abuse, Neglect, and Exploitation         93.041         AP-1718-33         9,738         9,738           Title VII, Chapter 2 - Long-Term Care Ombudsman Services for Older Individuals         93.042         AP-1718-33         35,893         35,893           Title III, Part D - Disease Prevention and Health Promotion Services         93.043         AP-1718-33         -         40,734           Title III, Part B - Grants for Supportive Services and Senior Centers         93.044         AP-1718-33         248,626         328,821           Title III, Part C - Nutrition Services         93.045         AP-1718-33         413,726         1,572,238           Nutrition Services Incentive Program         93.053         AP-1718-33         48,094         282,771           Subtotal - Aging Cluster         710,446         2,183,830					858,639
Title III, Part D - Disease Prevention and Health Promotion Services         93.043         AP-1718-33         -         40,734           Title III, Part B - Grants for Supportive Services and Senior Centers         93.044         AP-1718-33         248,626         328,821           Title III, Part C - Nutrition Services         93.045         AP-1718-33         413,726         1,572,238           Nutrition Services Incentive Program         93.053         AP-1718-33         48,094         282,771           Subtotal - Aging Cluster         710,446         2,183,830	Passed through California Department of Aging	93.041	AP-1718-33	9,738	9,738
Title III, Part B - Grants for Supportive Services and Senior Centers       93.044       AP-1718-33       248,626       328,821         Title III, Part C - Nutrition Services       93.045       AP-1718-33       413,726       1,572,238         Nutrition Services Incentive Program       93.053       AP-1718-33       48,094       282,771         Subtotal - Aging Cluster       710,446       2,183,830	Title VII, Chapter 2 - Long-Term Care Ombudsman Services for Older Individuals	93.042	AP-1718-33	35,893	35,893
Title III, Part C - Nutrition Services         93.045         AP-1718-33         413.726         1,572.238           Nutrition Services Incentive Program         93.053         AP-1718-33         48,094         282,771           Subtotal - Aging Cluster         710,446         2,183,830	Title III, Part D - Disease Prevention and Health Promotion Services	93.043	AP-1718-33		40,734
Nutrition Services Incentive Program         93.053         AP-1718-33         48,094         282,771           Subtotal - Aging Cluster         710,446         2,183,830	Title III, Part B - Grants for Supportive Services and Senior Centers	93.044	AP-1718-33	248,626	328,821
	Subtotal - Aging Cluster			710,446	

FEDERAL GRANTOR/PASS-THROUGH GRANTOR/PROGRAM TITLE	Federal CFDA Number	Supplemental Identifying Number	Passed Through to Subrecipients	Total Expenditures
	- Tumboi			<u> </u>
U.S. DEPARTMENT OF HEALTH AND HUMAN SERVICES (Continued)  Passed through California Department of Aging				
National Family Caregiver Support, Title III, Part E	93.052	AP-1718-33	255,686	303,752
Passed through California Health Care Services				
Medicare Enrollment Assistance Program	93.071	HI-1718-33		45,826
Passed through California Department of Public Health				
(PHEP) Aligned Cooperative Agreements	93.074	17-10161		874,831
Passed through California Department of Health and Human Services				
Guardianship Assistance - Kin Gap & Kin Gap IVE	93.090	Kern (County 15)	-	88,186
Guardianship Assistance - Kin Gap	93.090	Kern (County 15)	<del>-</del>	1,804,679
Subtotal			<del>-</del>	1,892,865
Direct Program				
Food and Drug Administration - Research	93.103	1U18FD004680	<del>-</del>	17,417
Passed through California Department of Public Health				
Project Grants and Cooperative Agreements for Tuberculosis Control Programs	93.116	5NU52PS004656	<del>-</del>	115,261
Passed through California Department of Health Care Services	00.450			242.242
Projects for Assistance in Transition from Homelessness	93.150	Kern (County 15)		210,043
Passed through California Department of Public Health Immunization Cooperative Agreements	02.200	17-10072		504.050
•	93.268	17-10072		591,052
Direct Program Drug-Free Communities Support Program Grants	93.276	5H79SP020979-03	_	100,876
	33.270	0111001 020010 00		100,070
Passed through California Department of Aging State Health Insurance Assistance Program	93.324	HI-1720-33	_	100,309
·				,
Passed through California Department of Public Health Affordable Care Act (ACA) Maternal, Infant, and Early Childhood Home Visiting Program	93.505	15-10159	-	374,568
Passed through California Department of Health and Human Services				
Act's (ACA) Exchange	93.525	Kern (County 15)	<u></u> _	70,982
Passed through California Department of Health and Human Services				
Promoting Safe and Stable Families	93.556	Kern (County 15)	<u> </u>	855,155
Passed through California Department of Health and Human Services				
Temporary Assistance for Needy Families (TANF)	93.558	Kern (County 15)	-	42,814,927
Temporary Assistance for Needy Families (TANF) Temporary Assistance for Needy Families (TANF)	93.558 93.558	Kern (County 15) Kern (County 15)	-	2,767,901 39,241
Temporary Assistance for Needy Families (TANF)	93.558	Kern (County 15)	-	44,237,513
Temporary Assistance for Needy Families (TANF)	93.558	Kern (County 15)		4,747
Temporary Assistance for Needy Families (TANF)	93.558	Kern (County 15)		1,157,186
·	00.000	(********************************		1,101,100
Subtotal				91,021,515
Passed through California Department of Child Support Services		(0 , 15)		
Child Support Enforcement	93.563	Kern (County 15)		13,205,827
Passed through California Department of Health and Human Services Refugee and Entrant Assistance - State Administered Programs	93.566	Kern (County 15)		79,873
	93.300	Rem (County 13)		19,613
Passed through California Department of Public Health Refugee and Entrant Assistance - Discretionary Grants				
Notage and Entrant Assistance - Discretionary Grants	93.576	17-15-90899-00	<u>-</u>	1,500
Passed through California Department of Health and Human Services				
Stephanie Tubbs Jones Child Welfare Services Program	93.645	Kern (County 15)	<u> </u>	961,279
Foster Care - Title IV-E	93.658	Kern (County 15)	-	195,861
Foster Care - Title IV-E	93.658	Kern (County 15)	-	18,194,392
Foster Care - Title IV-E	93.658	Kern (County 15)	-	767,862
Foster Care - Title IV-E	93.658	Kern (County 15)	-	2,265,441
Foster Care - Title IV-E	93.658	Kern (County 15)	-	8,657,127
Foster Care - Title IV-E	93.658	Kern (County 15)	-	149,181
Passed through California Department of Social Services				
Foster Care - Title IV-E	93.658	Kern (County 15)	-	1,197,567
Foster Care - Title IV-E Foster Care - Title IV-E	93.658 93.658	Kern (County 15) Kern (County 15)	-	121,955
	<b>30.000</b>	Nem (County 19)		205,112
Subtotal			<del>-</del>	31,754,498 (Continued)
				(Sonanaea)

FEDERAL GRANTOR/PASS-THROUGH GRANTOR/PROGRAM TITLE	Federal CFDA Number	Supplemental Identifying Number	Passed Through to Subrecipients	Total Expenditures
TEDERAL GRANTON/FASS-TITKOUGH GRANTON/FROGRANI ITTEL	Nullibei	Number	Oubrecipients	Experioritares
U.S. DEPARTMENT OF HEALTH AND HUMAN SERVICES (Continued)				
Passed through California Department of Health and Human Services  Adoption Assistance	93.659	Kern (County 15)		1,258,820
Adoption Assistance Adoption Assistance	93.659	Kern (County 15)	-	16,285,581
Adoption Assistance	33.033	Rem (County 15)		10,203,301
Subtotal				17,544,401
Social Services Block Grant	93.667	Kern (County 15)	_	1,967,400
Social Services Block Grant	93.667	Kern (County 15)	<u> </u>	1,570,786
Subtotal			<u> </u>	3,538,186
Chafee Foster Care Independence Program	93.674	Kern (County 15)		268,028
Dancad Abassanla California Hapitha Cara Camilana				
Passed through California Health Care Services Children's Health Insurance Program	93.767	Kern (County 15)	_	342,974
Official of Ficular modulation Frogram	33.707	ricin (Godiny 10)		542,574
Passed through California Department of Health Care Services				
Medical Assistance Program	93.778	Kern (County 15)	-	4,260,082
Medical Assistance Program	93.778	Kern (County 15)	-	253,048
Medical Assistance Program	93.778	HCPCFC Program	-	321,319
Medical Assistance Program	93.778	HCPCFC Program	-	90,755
Medical Assistance Program	93.778	09-86014	116,730	122,751
Medical Assistance Program	93.778	Kern (County 15)	-	1,920,279
Medical Assistance Program	93.778	Kern (County 15)	-	46,353
Medical Assistance Program	93.778	CHDP Program	-	623,943
Passed through California Department of Health and Human Services				
Medical Assistance Program	93.778	Kern (County 15)	_	20,052,917
Modical / toolstatice i rogram	33.110	rtom (county 10)	-	20,002,017
Passed through California Department of Public Health				
Medical Assistance Program	93,778	17-10248		172.072
Medical Assistance Program	93.778	201715 BIH		41,960
Subtotal - Medical Assistance Program			116,730	27,905,479
Passed through California Emergency Medical Services Authority (EMSA)  National Bioterrorism Hospital Preparedness Program	93.889	C17-001		70 225
National Bioterionshi Hospital Freparedness Frogram	93.009	017-001		79,335
Passed through California Department of Public Health				
HIV Care Formula Grants	93.917	15-11057 & 16-10848	446,935	898,040
HIV Prevention Activities - Health Department Based	93.940	15-10941	<u> </u>	207,536
Passed through California Department of Health Care Services				
Block Grants for Community Mental Health Services	93.958	Kern (County 15)		1,320,604
Block Grants for Prevention and Treatment of Substance Abuse	93.959	17-94132	1,071,223	3,238,676
Passed through California Department of Public Health Preventive Health Services - Sexually Transmitted Diseases Control Grants	93.977	15-10255		9,908
Preventive Health Services - Sexually Hanshilled Diseases Control Grants	93.977	13-10233		9,906
Maternal and Child Health Services Block Grant to the States	93.994	201715	<u> </u>	1,427,246
Total U.S. Department of Health and Human Services			2,646,651	201,628,037
U.S. EXECUTIVE OFFICE OF THE PRESIDENT				
Direct Program				
High Intensity Drug Trafficking Areas Program	95.001	G17CV0004A		235,266
Total U.S. Executive Office of the President				225 200
TOTAL O.S. EXECUTIVE OFFICE OF THE PRESIDENT				235,266 (Continued)
				(Continued)

FEDERAL GRANTOR/PASS-THROUGH GRANTOR/PROGRAM TITLE	Federal CFDA Number	Supplemental Identifying Number	Passed Through to Subrecipients	Total Expenditures	
U.S. DEPARTMENT OF HOMELAND SECURITY					
Passed through California Office of Emergency Services (CalOES)					
Disaster Grants - Public Assistance	97.036	FEMA-5131-FMAG-CA, Cal OES ID: 029-00000		2,035,392	
Emergency Management Performance Grants	97.042	Cal EMA ID #029-00000		277,094	
Homeland Security Grant Program	97.067	Cal EMA ID #029-00000		924,033	
Direct Program Staffing for Adequate Fire and Emergency Response	97.083	EMW-2015-FH-00437		954,377	
Transportation Security Administration LEO Program	97.090	Kern (County 15)		97,702	
Total U.S. Department of Homeland Security				4,288,598	
TOTAL EXPENDITURES OF FEDERAL AWARDS, EXCLUDING FEDERAL LOAN BALAI FORWARD FROM PRIOR YEAR	NCES CARRIE	D	\$ 10,889,707	\$ 284,744,582	
FEDERAL LOAN BALANCES CARRI	ED FORWARD	FROM PRIOR YEAR			
Direct Programs Community Development Block Grants/Entitlement Grants (CDBG)	14.218	Kern (County 15)		\$ 2,237,161	
CDBG - Neighborhood Stabilization Program Grant (NSP 1)	14.218	Kern (County 15)		10,443,660	
CDBG - Neighborhood Stabilization Program Grant (NSP 3)	14.218	Kern (County 15)		4,500,000	
Home Investment Partnership Program	14.239	Kern (County 15)		37,815,177	
Total Federal Loan Balances Carried Forward from Prior Year					
TOTAL EXPENDITURES OF FEDERAL AWARDS, INCLUDING FEDERAL LOAN BALANCES CARRIED FORWARD FROM PRIOR YEAR					

#### COUNTY OF KERN, CALIFORNIA NOTES TO SCHEDULE OF EXPENDITURES OF FEDERAL AWARDS JUNE 30, 2018

#### **NOTE 1 – GENERAL**

The accompanying Schedule of Expenditures of Federal Awards presents the activity of all Federal financial assistance programs of the County of Kern, California (the County). The County's reporting entity is defined as follows: the County is presented as the primary government and its component units, as required by Governmental Accounting Standards Board Statement No. 61. A component unit is a legally separate organization which is financially accountable to the primary government. Blended component units are, in substance, part of the County's operations so data from these units are combined with data of the County. Management has determined that the following component units should be blended: County Service Areas, Golf Courses, Sanitation Districts, Kern Asset Leasing Corporation, Kern County Tobacco Funding Corporation, and Kern Public Services Financing Authority. Each blended component unit has a June 30 year-end. Management has also determined that the following component unit should be discretely presented: First 5 Kern. All Federal financial assistance received directly from Federal agencies, as well as Federal financial assistance passed through other government agencies, are included in the accompanying schedule.

#### **NOTE 2 – BASIS OF ACCOUNTING**

Consistent with the County's method of filing Federal financial reports, the accompanying Schedule of Expenditures of Federal Awards is presented using the modified accrual basis of accounting, except that Federal expenditures relating to grants with Kern County Child Support Department are presented using the cash basis of accounting. Differences, if any, between the schedule and the general purpose financial statements (presented on a modified accrual basis of accounting) are not material.

#### NOTE 3 - RELATIONSHIP TO FEDERAL FINANCIAL REPORTS

Amounts reported in the accompanying schedule agree with the amounts reported in the related periodic Federal financial reports.

#### **NOTE 4 - INDIRECT COST RATE**

The County has elected to use the 10% de minimis indirect cost rate allowed under the Uniform Guidance.

#### NOTE 5 - LOANS WITH CONTINUING COMPLIANCE REQUIREMENTS

The following is a summary of the loan programs maintained by the County and their balances at June 30, 2018:

CFDA	Federal Grant		Outstanding Balance at June 30, 2017		ncrease	 ecrease	ı	Outstanding Balance at ne 30, 2018
14.218	Community Development Block Grants/Entitlement Grants (CDBG)	\$	2,298,900	\$	65,345	\$ 61,739	\$	2,302,506
14.218	CDBG - Neighborhood Stabilization Program Grant (NSP 1)		10,443,660		-	-		10,443,660
14.218	CDBG - Neighborhood Stabilization Program Grant (NSP 3)		4,500,000		-	-		4,500,000
14.239	Home Investment Partnership Program		38,258,858		567,196	443,681		38,382,373
		\$	55,501,418	\$	632,541	\$ 505,420	\$	55,628,539

### NOTE 6 - DISCLOSURE FOR CALIFORNIA OFFICE OF EMERGENCY SERVICES (CaIOES), CALIFORNIA BOARD OF STATE AND COMMUNITY CORRECTIONS (BSCC), CALIFORNIA OFFICE OF TRAFFIC SAFETY, AND DEPARTMENT OF JUSTICE GRANTS


The following is the detail of total revenues and expenditures, including all Federal, state, and local funding sources, related to the County's CalOES, BSCC, California Office of Traffic Safety, and Department of Justice grants:

						Total	Total
Grant Award				Personnel	Operating	Allowable	Revenue
Number	Program Description	Audit Period	Grant Period	Services	Expense	Expenditures	Earned
PU16070150	Desk etien Cresielined Huite Desauer Mislames Aminet Manage	40/4/2046 0/20/2047	40/4/0040 0/20/2047	0 440.047	•	<b>A</b> 440.047	<b>6</b> 440.047
	Probation Specialized Units Program - Violence Against Women	10/1/2016 - 9/30/2017	10/1/2016 - 9/30/2017	\$ 118,847	\$ -	\$ 118,847	\$ 118,847
PU17080150	Probation Specialized Units Program - Violence Against Women	10/1/2017 - 6/30/2018	10/1/2017 - 9/30/2018	118,847		118,847	118,847
VV17090150	Violence Against Women Vertical Prosecution Program	7/1/2017 - 6/30/2018	7/1/2017 - 6/30/2018	258,001	32,666	290,667	290,667
2016-DJ-BX-0319	Edward Byrne Memorial Justice Assistance Grant (JAG) Program	10/1/2015 - 6/30/2018	10/1/2015 - 9/30/2019	91,340	77,212	168,552	168,552
2015-DJ-BX-0608	Edward Byrne Memorial Justice Assistance Grant (JAG) Program	10/1/2014 - 6/30/2018	10/1/2014 - 9/30/2018	78,259	69,454	147,713	147,713
2017-DN-BX-0090	DNA Capacity Enhancement and Backlog Reduction Program	1/1/2018 - 6/30/2018	1/1/2018 - 12/31/2019	33,217	29,967	63,184	63,184
2016-DN-BX-0080	DNA Capacity Enhancement and Backlog Reduction Program	1/1/2017 - 6/30/2018	1/1/2017 - 12/31/2018	71,550	65,744	137,294	137,294
2017-BC-BX-0012	Body-Worn Camera and Implementation Project	10/1/2017 - 6/30/2018	10/1/2017 - 9/30/2019	68,088	10,879	78,967	78,967
AL1704	Offenders	10/1/2016 - 9/30/2017	10/1/2016 - 9/30/2017	137,262	2,868	140,130	140,130
AL18012	Offenders	10/1/2017 - 6/30/2018	10/1/2017 - 9/30/2018	88,916	12,401	101,317	101,317
DI18007	Alcohol and Drug Impaired Driver Vertical Prosecution Program	10/1/2017 - 6/30/2018	10/1/2017 - 9/30/2018	165,732	-	165,732	165,732
DI1702	Alcohol and Drug Impaired Driver Vertical Prosecution Program	10/1/2016 - 9/30/2017	10/1/2016 - 9/30/2017	420,851	2,206	423,057	423,057
CQ17130150	Paul Coverdell National Forensic Sciences Improvement Program	1/1/2018 - 6/30/2018	1/1/2018 - 12/31/2018	-	2,164	2,164	2,164
CQ16120150	Paul Coverdell National Forensic Sciences Improvement Program	1/1/2017 - 5/31/2018	1/1/2017 - 5/31/2018	-	16,418	16,418	16,418
VW17350150	Victim Witness Assistance Program	10/1/2017 - 6/30/2018	10/1/2017 - 9/30/2018	611,269	74,688	685,957	685,957
VW16340150	Victim Witness Assistance Program	7/1/2016 - 9/30/2017	7/1/2016 - 9/30/2017	1,028,388	150,242	1,178,630	1,178,630
BSCC 635-17	Edward Byrne Memorial Justice Assistance Grant (JAG) Program	1/1/2017 - 12/31/2017	1/1/2017 - 12/31/2017	287,931	590,767	878,698	878,698
BSCC 526-17	Residential Substance Abuse Treatment (RSAT) Program	7/1/2017 - 6/30/2018	7/1/2017 - 6/30/2018	169,942	56,612	226,554	226,554
XE16010150	Elder Abuse Program	7/1/2016 - 6/30/2018	7/1/2016 - 12/31/2019	245,991	84,570	330,561	330,561
XC16010150	County Victim Services Program	7/1/2016 - 6/30/2018	7/1/2016 - 12/31/2019	246,787	248,968	495,755	495,755
G16-03-25-L01	Law Enforcement Activities Over OHV Program	7/8/2017 - 6/30/2018	7/8/2017 - 7/7/2018	105,053	111,021	216,074	216,074

#### NOTE 7 - DEPARTMENT OF AGING FEDERAL/STATE SHARE

Beginning with the fiscal year ended June 30, 2005, the California Department of Aging (CDA) required agencies that receive CDA funding to display State-funded expenditures discreetly along with Federal expenditures. The County expended the following State and Federal amounts under these grants:

Program	CFDA#	Federal Expenditures	State Expenditures
Source: California Department of Aging			
Supplemental Nutrition Assistance Program-Education (SNAP-Ed)	10.561	\$ 31,161	\$ -
Special Programs for the Aging-Title VII-B Elder Abuse, Neglect, and Exploitation Prevention	93.041	9,738	-
Special Programs for the Aging-Title VII-A Long Term Care Ombudsman Services	93.042	35,893	-
Special Programs for the Aging, Title III, Part D, Disease Prevention and Health Promotion Services	93.043	40,734	-
Special Programs for the Aging, Title III, Part B, Grants for Supportive Services and Senior Centers	93.044	328,821	18,960
Special Programs for the Aging, Title III, Part C, Nutrition Services	93.045	1,572,238	148,943
National Family Caregiver Support, Title III, Part E	93.052	303,752	-
Nutrition Services Incentive Program	93.053	282,771	-
Medicare Enrollment Assistance Program	93.071	45,826	-
Health Insurance Counseling and Advocacy Program (HICAP)	93.324	100,309	195,764
Long-Term Care Ombudsman - Public Health L&C Program Fund (PHL&C)	N/A	-	7,584
Long-Term Care Ombudsman - State Health Facilitated Citation Penalties (SHF CIT PEN)	N/A	-	34,124
Long-Term Care Ombudsman - Skilled Nursing Facility Quality and Accountability Fund (SNFQAF)	N/A	-	36,024
Source: California Department of Human Services			
Medical Assistance Program (9147)	93.778	5,555,213	159,904
	Totals	\$ 8,306,456	\$ 601,303



#### COUNTY OF KERN, CALIFORNIA SCHEDULE OF FINDINGS AND QUESTIONED COSTS FOR THE YEAR ENDED JUNE 30, 2018

#### **SECTION I – SUMMARY OF AUDITOR'S RESULTS**

FINANCIAL STAT	EMENTS					
Type of auditor's	report issued:		Ur	nmodified		
Internal control of						
Material weak	Material weaknesses identified?					
Significant def		No No				
Noncompliance		No				
FEDERAL AWAR	ne	•				
FEDERAL AWAR	D3					
Internal control of	over major programs:					
Material weak		No				
Significant def		No				
Type of auditor's	Ur	nmodified				
Any audit finding	re disclosed that are requ	uired to be reported in accordance				
with the Uniform		uned to be reported in accordance		No		
Identification of	major programs:					
		_				
No.	CFDA Number	Program				
		State Administrative Matching Grants for the				
1	10.561	Supplemental Nutrition Assistance Program				
2	20.106	Airport Improvement Program				
3	20.205	Highway Planning and Construction				
4	20.509	Formula Grants for Rural Areas				
5	93.090	Guardianship Assistance				
6	93.658	Foster Care_Title IV-E				
		Disaster Grants - Public Assistance (Presidentially				
7	97.036	Declared Disasters)				
Dollar threshold	used to distinguish betw	reen Type A and Type B programs:	\$	3,000,000		

#### **SECTION II – FINANCIAL STATEMENT FINDINGS**

Auditee qualified as low-risk auditee?

None.

#### SECTION III – FEDERAL AWARD FINDINGS AND QUESTIONED COSTS

None.

Yes

#### COUNTY OF KERN, CALIFORNIA STATUS OF PRIOR YEAR FINDINGS AND QUESTIONED COSTS FOR THE YEAR ENDED JUNE 30, 2018

None.